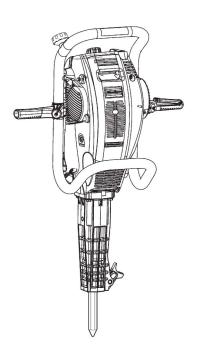
# **Cobra PROe**

# Spare parts list Petrol breakers





# **General information**

This spare parts list applies to the following:

Part number	Description
8318070101	Cobra PROe 32x160 mm
8318070103	Cobra PROe 32x152 mm
8318070105	Cobra PROe 28x160 mm
8318070107	Cobra PROe 28x152 mm
8318070109	Cobra PROe 25x108 mm

Use only authorized parts. Any damage or malfunction caused by the use of unauthorized parts is not covered by Warranty or Product Liability. Any unauthorized use or copying of the contents or any part thereof is prohibited. This applies in particular to trademarks, model denominations, part numbers, and drawings.

#### Instructions for use

This spare parts list contains no safety regulations and is merely intended to assist in the ordering of spare parts.

For information about operating, servicing, or repairing, the relevant Safety and operating instructions must be consulted at all costs.

Please observe the safety instructions listed in the relevant Safety and operating instructions!

### Contents

;	Service, repair and wear part kits	
	Service kit	4
	Seal kit	6

Seal kit	6
Carburettor repair kit	. 8

# Mechanical Body 10

Motor	. 14
Percussion unit	18
Fuel tank	22
Tightening torque	25

### Options/Accessories

Working tools 32 x 160 mm	28
Working tools 28 x 160 mm	31
Working tools 25 x 108 mm	35
Accessories	. 38
Dimensions	40

Spare parts list	Cobra PRC
Service, repair and wear part kits Service kit	
NO EXPLODED VIEW	
AVAILABLE	
FOR THIS BOM	

Item	Part No.	Name	Qty	L
1	9234000687	One month service kit	1	
.2	9234000448	Spark plug	1	
.3	9234000136	Air filter	1	
4	9234000688	Three months service kit	1	
.5	9234000687	One month service kit	1	
.6	9234000554	Scraper ring, complete	1	
.7	9234000128	Gasket	1	
8	9234000689	Six months service kit	1	
.9	9234000688	Three months service kit	1	
.10	9234000228	O-ring	2	
.11	9234000229	O-ring	1	
.12	9234000230	O-ring	1	
.13	9232230600	Filter	1	
.14	9234000271	Piston ring, complete	2	
.15	9234000127	Gasket	1	
.16	9234000137	Gasket	1	
.17	9234000335	Plastic bushing	2	
.18	9234000575	Plastic bushing	3	
.19	9234000413	Gasket	1	
.20	9234000267	Gasket	1	
21	9234000690	Twelve months service kit	1	
.22	9234000689	Six months service kit	1	
.23	9234000318	Bearing and seal, complete	1	
.24	9234000007	Piston ring	2	
.25	9234000126	Gasket	1	
26	9234001106	Air filter kit	1	
.27	923400136	Air filter	10	

Spare parts list		Cobra PRC
Service, repair and wear part kits	Seal kit	
	NO EXPLODED VIEW  AVAILABLE	
	FOR THIS BOM	

Item	Part No.	Name	Qty	L
1	9234000691	Complete seal kit	1	Α
.2	9234000137	Gasket	1	
.3	9234000413	Gasket	1	
.4	9234000267	Gasket	1	
.5	9234000126	Gasket	1	Α
.6	9234000606	Seal	2	
.7	9234000074	Seal	1	
.8	9234000414	Gasket, crankcase	1	
.9	9234000415	Gasket, transmission	1	
.10	9234000517	Seal, 32 mm, 1-1/4 in.	1	
.11	9234000524	Seal, 28 mm, 1-1/8 in.	1	
.12	9234000554	Scraper ring, complete	1	
13	-	Speed seal		
14	-	O-ring		
15	-	Lock ring		
16	-	Scraper ring		
17	-	Support ring		
18	9234000228	O-ring	2	
19	9234000229	O-ring	1	
20	9234000230	O-ring	1	
21	9234000271	Piston ring, complete	2	В
22	-	Piston ring		
23	-	O-ring		
24	9234000128	Gasket	1	
25	9232031090	O-ring	1	
26	9234000127	Gasket	1	

Comments for Page: Seal kit

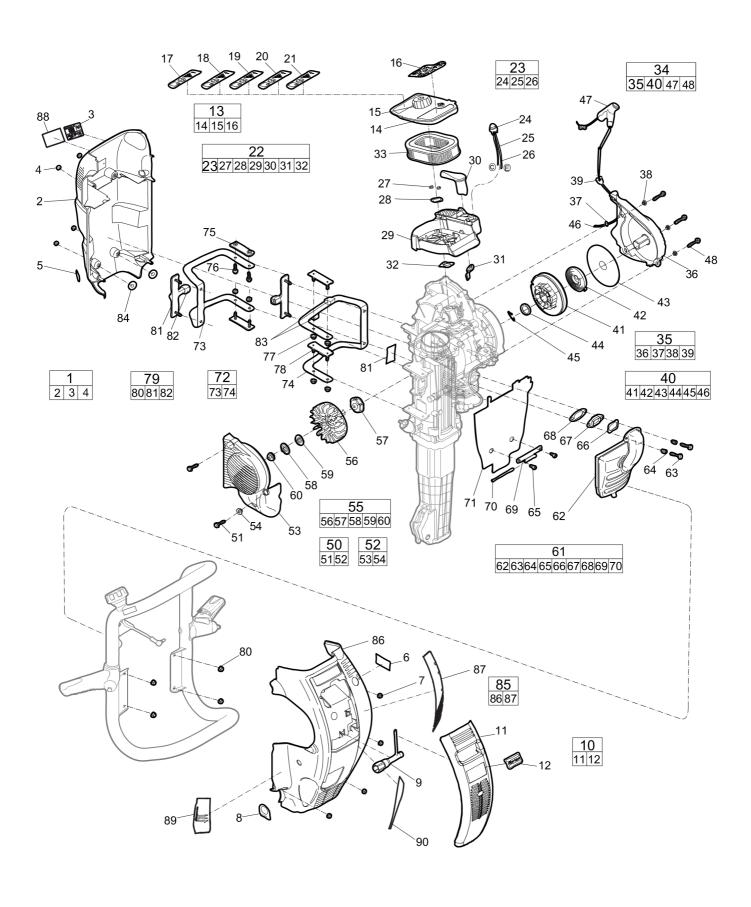
A | Includes all seals for an overhaul.

B | There are two Piston ring, complete on the machine.

Spare parts list	Cobra PRC
Service, repair and wear part kits Carburettor repair kit	
NO EXPLODED VIEW	
AVAILABLE	
FOR THIS BOM	

Item	Part No.	Name	Qty	L
1	9234000912	Carburettor repair kit	1	
.2	-	Gasket	1	
.3	-	Gasket	1	
.4	-	Diaphragm	1	
.5	-	Diaphragm	1	

### Mechanical Body



Item	Part No.	Name	Qty	L
1	9234000020	Back cover, complete	1	
.2	-	Back cover	1	
.3	9234000923	Warning label	1	
.4	9232020750	Flange nut	4	
5	9234000354	Oil level label	1	
6	-	Label	2	
7	9232020750	Flange nut	4	
8	9234000345	Label "Decompression valve"	1	
9	9234000056	Spark plug key	1	
10	9234020950	Service cover, complete	1	
.11	-	Service cover	1	
.12	0690110133	Label "Atlas Copco"	1	
13	9234001008	Filter cover, complete	1	
.14	-	Filter cover	1	
.15	-	Filter cover knob	1	
.16	9234019671	Label "Start instruction"	1	
17	9234020864	Warning sign	1	
18	9234020865	Warning sign	1	
19	9234020866	Warning sign	1	
20	9234020867	Warning sign	1	
21	9234020868	Warning sign	1	
22	9234000265	Filter housing, complete	1	
.23	9234000124	Prime pump, complete	1	
24	-	Prime pump	1	
25	9234000297	Pipe	1	А
26	9234000298	Pipe	1	В
.27	9232020880	Nut, M5	2	
.28	9234000063	Plate	1	
.29	-	Filter housing	1	
.30	9234000026	Choke handle	1	
.31	9234001030	Choke arm	1	
.32	9234000137	Gasket	1	
33	9234000136	Air filter	1	
34	9234020110	Starter, complete	1	
.35	9234020100	Starter cover, complete	1	
36	-	Starter cover	1	
37	9232050350	Locking ring	3	

Item	Part No.	Name	Qty	L
38	9232090520	Bushing	3	
39	9232090530	Rope guide	1	
.40	9234000115	Pulley wheel, complete	1	
41	-	Pulley wheel	1	
42	9234000039	Starting spring	1	
43	9234000040	Fiber washer, inne	1	
44	9234000041	Washer	1	
45	9234000054	Locking spring	1	
46	9234000059	Rope	1	
.47	9234000045	Handle	1	
.48	9232011530	Screw, M6SF 6 x 20 mm	1	
50	9234020280	Fan cover, complete	1	
.51	9232011530	Screw, M6SF 6 x 20 mm	2	
.52	9234020200	Fan cover	1	
53	-	Fan cover	1	
54	9232090520	Bushing	2	
55	9234000081	Fan, complete	1	
.56	-	Fan	1	
.57	9234000084	Hub	1	
.58	0384331000	Cup spring	1	
.59	9234000085	Washer	1	
.60	9232020900	Nut	1	
61	9234001545	Silencer, complete	1	
.62	-	Silencer	1	
.63	9232012200	Screw, M6SF 6 x 45 mm	2	
.64	9234000486	Spring	2	
.65	9232012400	Screw, M6S 6 x 128.8 mm	2	
.66	9234000413	Gasket	1	
.67	9234000402	Silencer insert	1	
.68	9234000267	Gasket	1	
.69	9234000674	Hinge	1	
.70	9234000410	Hinge pin, FRP Ø5 x 100 mm, Ø0.20 x 3.94 in.	1	
71	9234001511	Heat shield	1	
72	9234000581	Leaf spring, complete	1	
.73	9234000144	Leaf spring, left	1	
.74	9234000145	Leaf spring, right	1	
75	9234000332	Pressure plate, top left	1	

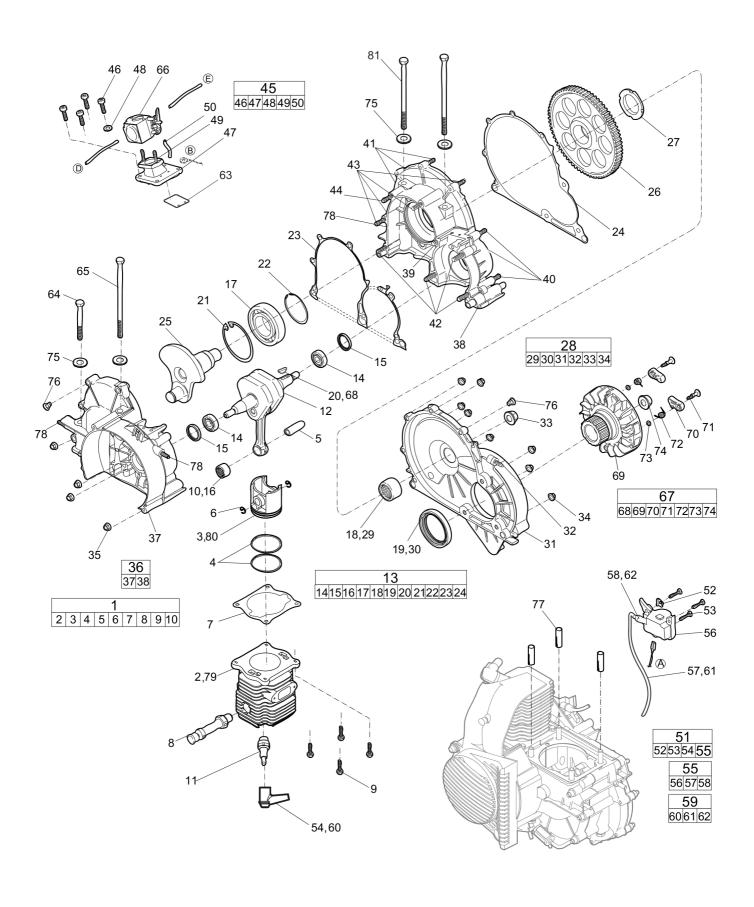
Item	Part No.	Name	Qty	L
76	9234000299	Screw, M6SF 6 x 16 mm	2	
77	9232020750	Flange nut	6	
78	9234000336	Pressure plate	3	
79	9234000143	End stop bracket, complete	1	
.80	9232020750	Flange nut	4	
.81	-	End stop bracket	2	
.82	9234000335	Plastic bushing	2	
83	-	Dampening cushion	2	
84	0301232100	FLAT WASHER	2	
85	9234020952	Front cover, complete	1	
.86	-	Front cover	1	
.87	9234019635	Product label "Cobra PROe"	2	
88	8915002524	Label, sound level	1	
89	9234019673	Label, dotcom	2	
90	9234019672	EPA label	1	

Comments for Page: Body

A | Tank connection (E), see section "Motor" for placement., L = 340 mm, L = 13.4 in.

B | Carburettor connection (C), see section "Motor" for placement., L = 375 mm, L = 14.8 in.

### **Mechanical** Motor



Item	Part No.	Name	Qty	L
1	9234000106	Motor cylinder, complete	1	
.2	-	Cylinder	1	
.3	-	Piston	1	
.4	9234000007	Piston ring	2	
.5	9234000008	Piston pin	1	
.6	9234000009	Lock ring	2	
.7	9234000126	Gasket	1	
.8	9234000340	De-compression valve	1	
.9	9232011880	Screw, M5 x 20 mm	4	
.10	9234000341	Neddle bearing	1	
11	9234000448	Spark plug	1	Α
12	9234000038	Motor crankshaft	1	
13	9234000318	Bearing and seal, complete	1	
.14	-	Ball bearing	2	
.15	9234000606	Seal	2	
.16	9234000341	Neddle bearing	1	
.17	-	Ball bearing	1	
.18	9234000396	Needle bushing	1	
.19	9234000074	Seal	1	
.20	9232222840	Woodruff key	1	
.21	9234000072	Lock ring	1	
.22	9234000075	Lock ring	1	
.23	9234000414	Gasket, crankcase	1	В
.24	9234000415	Gasket, transmission	1	С
25	9234019500	Transmission shaft	1	
26	9234000279	Transmission cog wheel	1	
27	9234000076	Nut	1	D
28	9234000320	Transmission cover, complete	1	
.29	9234000396	Needle bushing	1	
.30	9234000074	Seal	1	
.31	-	Transmission cover	1	
.32	9234000423	Stud, M6 x 18 mm, L = 28 mm	1	
.33	9234003061	Oil level plug, R1/4 in.	1	
.34	9232020750	Flange nut	8	
.35	9232020750	Flange nut	4	
36	9234000282	Crankcase, complete	1	
.37	-	Crankcase	1	E

Item	Part No.	Name	Qty	L
.38	-	Crankcase	1	F
39	9234000158	Stud, M6 x 70 mm, L = 85 mm	1	
40	9234000071	Stud, M6 x 20 mm, L = 32 mm	3	
41	9234000157	Stud, M6 x 25 mm, L = 40 mm	3	
42	9234000069	Stud, M6 x 50 mm, L = 65 mm	4	
43	9234000067	Stud, M6 x 30 mm, L = 45 mm	4	
44	9234000068	Stud, M6 x 35 mm, L = 50 mm	1	
45	9234001548	Crankcase valve, complete	1	
.46	9232011880	Screw, M5 x 20 mm	4	
.47	-	Crankcase valve, Including reed (No. 63)	1	
.48	0301231800	Washer	1	
.49	9234000180	Stud	2	Н
.50	9234000324	Pipe, L = 36 mm, L= 1.4 in.	1	
51	9234000281	Electronic unit, complete	1	
.52	9234000205	Protective washer	1	
.53	9232012000	Screw	3	
.54	-	Spark plug cap	1	
.55	-	Electronic unit, complete	1	
56	-	Electronic unit	1	
57	-	Ignition cable	1	
58	-	Grommet	1	
59	9234000601	Spark plug cable, complete	1	
.60	-	Spark plug cap	1	
.61	-	Ignition cable	1	
.62	-	Grommet	1	
63	9234000164	Reed	1	
64	0147133503	Hex.bolt	1	
65	0147134503	Hex. head screw	1	
66	9234020946	Carburettor	1	G
67	9234000304	Flywheel, complete	1	
.68	9232222840	Woodruff key	1	
.69	-	Flywheel	1	
.70	9234000032	Carrier	2	
.71	9234000154	Screw	2	
.72	9234000155	Carrier spring	2	
.73	9234000200	Support washer	2	
.74	9232020900	Nut	1	

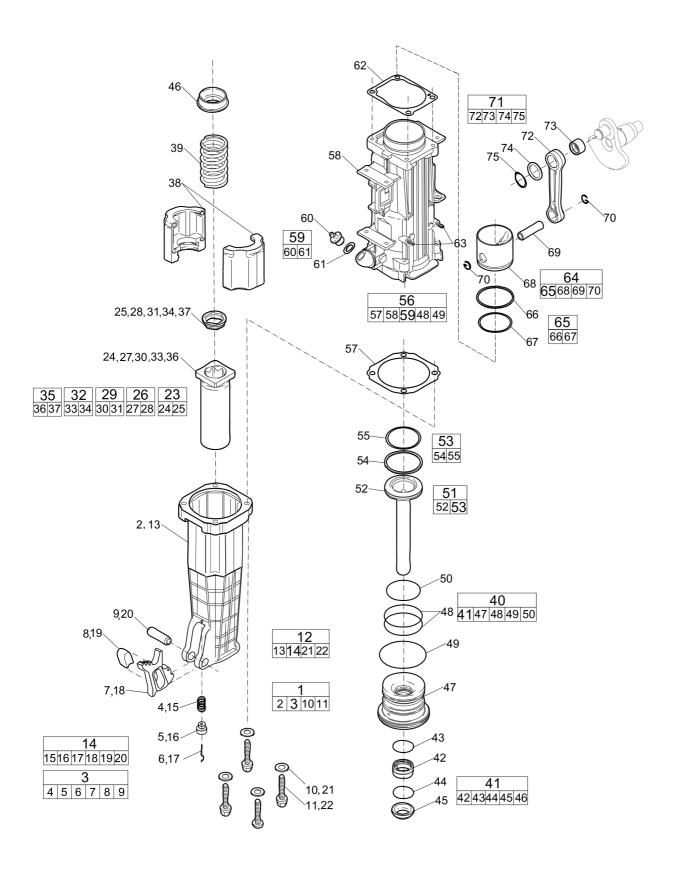
Cobra PROe Spare parts list

Item	Part No.	Name	Qty	L
75	0300027474	Plain washer	4	
76	9232090520	Bushing	2	
77	9234000575	Plastic bushing	3	
78	9234000423	Stud, M6 x 18 mm, L = 28 mm	3	
79	9234001419	Cylinder	1	
80	9234001420	Piston	1	
81	0147134703	Hex. head screw	2	

75	0300027474	Plain washer	4			
76	9232090520	Bushing	2			
77	9234000575	Plastic bushing	3			
78	9234000423	Stud, M6 x 18 mm, L = 28 mm	3			
79	9234001419	Cylinder	1			
80	9234001420	Piston	1			
81	0147134703	Hex. head screw	2			
Comments for Page: Motor						

77		9234000575	Plastic bushing	3			
78		9234000423	Stud, M6 x 18 mm, L = 28 mm	3			
79		9234001419	Cylinder	1			
80		9234001420	Piston	1			
81		0147134703	Hex. head screw	2			
Comi	ments for F	Page: Motor					
(L)O(	CAL REMA	ARKS					
A   C	nampion R	CJ8					
B   C	B   Crankcase						
C   Tı	ansmissio	n cover					
D K	ML - 6 left						
E Fa	an side						
F   Tr	ansmissio	n side					
G   In	U.S: Only	to be replaced and a	djusted by authorized Atlas Copco service centers, due to EPA regulations.				
H   Use LOCTITE®243™on the thread towards the reed valve.LOCTITE is a registered trademark of Henkel Corporation. 243 is a trademark of Henkel Corporation.							

### Mechanical Percussion unit

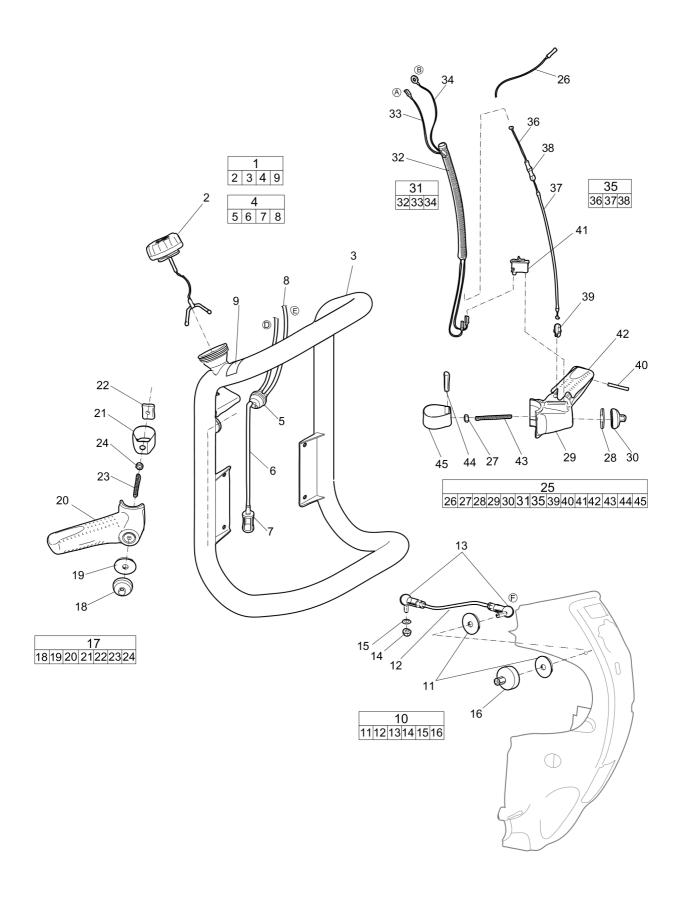


Item	Part No.	Name	Qty	L
1	9234020947	Breaker housing, complete	1	
.2	-	Breaker housing	1	
.3	9234000637	Tool latch, complete	1	
4	9234000635	Compress pring	1	
5	9232090540	Washer	1	
6	9234000636	Link arm	1	
7	-	Tool latch	1	
8	9234000095	Tool latch insert	1	
9	9234000094	Spring pin	1	
.10	0300027474	Plain washer	4	
.11	9234001004	Screw 25 Nm	4	
12	9234020949	Breaker housing, complete	1	
.13	-	Breaker housing for 25 x 108 mm	1	
.14	9234000637	Tool latch, complete	1	
15	9234000635	Compress pring	1	
16	9232090540	Washer	1	
17	9234000636	Link arm	1	
18	-	Tool latch	1	
19	9234000095	Tool latch insert	1	
20	9234000094	Spring pin	1	
.21	0300027474	Plain washer	4	
.22	9234001004	Screw 25 Nm	4	
23	9234012640	Tool chuck, complete	1	
.24	-	Tool chuck, 28 x 152 mm, 11/8 x 6 in.	1	
.25	9234000524	Seal, 28 mm, 1-1/8 in.	1	
26	9234012630	Tool chuck, complete	1	
.27	-	Tool chuck, 28 x 160 mm, 11/8 x 61/4 in.	1	
.28	9234000524	Seal, 28 mm, 1-1/8 in.	1	
29	9234012620	Tool chuck, complete	1	
.30	-	Tool chuck, 32 x 152 mm, 11/4 x 6 in.	1	
.31	9234000517	Seal, 32 mm, 1-1/4 in.	1	
32	9234012610	Tool chuck, complete	1	
.33		Tool chuck, 32 x 160 mm, 11/4 x 61/4 in.	1	
.34	9234000517	Seal, 32 mm, 1-1/4 in.	1	
35	9234012650	Tool chuck, complete	1	
.36	-	Tool chuck, 25 x 108 mm	1	
.37	9234000517	Seal, 32 mm, 1-1/4 in.	1	

Item	Part No.	Name	Qty	L
38	9234000535	Feed stop	2	
39	9234000179	Recoil spring	1	
40	9234000547	Piston guide, complete	1	
.41	9234000554	Scraper ring, complete	1	
42	-	Speed seal	1	
43	-	O-ring	1	
44	-	Lock ring	1	
45	-	Scraper ring	1	
46	9234000536	Support ring	1	
47	-	Piston guide	1	
.48	9234000228	O-ring	2	
.49	9234000229	O-ring	1	
.50	9234000230	O-ring	1	
51	9234000300	Hammer piston, complete	1	
.52	-	Hammer piston	1	
.53	9234000271	Piston ring, complete	1	
54	-	Piston ring	1	
55	-	O-ring	1	
56	9234000408	Hammer cylinder, complete	1	
.57	9234000128	Gasket	1	
.58	-	Hammer cylinder	1	
.59	9232012351	Oil plug, complete	1	
60	-	Oil plug	1	
61	9232031090	O-ring	1	
.62	9234000127	Gasket	1	
.63	9234000423	Stud, M6 x 18 mm, L = 28 mm	2	
64	9234000301	Drive piston, complete	1	
.65	9234000271	Piston ring, complete	1	
66	-	Piston ring	1	
67	-	O-ring	1	
.68	-	Drive piston	1	
.69	9234000245	Piston pin	1	
.70	9232050560	Lock rail	2	
71	9234018520	Connection rod, complete	1	
.72	-	Connection rod	1	
.73	9234000396	Needle bushing	1	
.74	9234000412	Shim	1	

Item	Part No.	Name	Qty	L
.75	9234000284	Lock rail	1	

### **Mechanical** Fuel tank



Item	Part No.	Name	Qty	L
1	9234001630	Handle frame and fuel tank, complete	1	
.2	9234001519	Tank cap	1	
.3	-	Handle frame	1	
.4	9234001632	Tank grommet, complete	1	
5	-	Tank grommet	1	
6	9234001631	Pipe	1	А
7	9232230600	Filter	1	
8	9234000297	Pipe	1	В
.9	9234020869	Label "Oil mix 2%"	1	
10	9234000750	Stabilization arm, complete	1	
.11	9234000584	Washer	2	
.12		Stabilization arm	1	
.13		Toggle joint	2	С
.14	9232020750	Flange nut	1	
.15	0301232100	FLAT WASHER	1	
.16	9234000218	Handle locking nut	1	
17	9234020310	Handle right, complete	1	
.18	9234019641	Handle knob	1	
.19	0300013059	Washer	1	
.20	-	Handle right	1	
.21	9234019642	Strap	1	
.22	9234019643	Nut	1	
.23	9234020306	Stud	1	
.24	0261109981	Nut, M6MF	1	
25	9234020320	Handle left, complete	1	
.26	9234000469	Plastic tie band	1	
.27	0261109981	Nut, M6MF	1	
.28	0300013059	Washer	1	
.29	-	Handle left	1	
.30	9234019641	Handle knob		
.31	9234019660	Protection pipe, complete	1	
32	-	Protection pipe	1	
33	-	Cable	1	D
34	-	Cable	1	E
.35	9234000212	Throttle cable, complete	1	
36	-	Wire	1	
37	-	Outer cable	1	

Item	Part No.	Name	Qty	L
38	-	Adjustment screw with nut	1	
.39	9234000490	Nipple	1	
.40	9234000565	Cylindrical pin	1	
.41	9234019650	Stop switch	1	
.42	9234000525	Throttle control	1	
.43	9234020306	Stud	1	
.44	9234019643	Nut	1	
.45	9234019642	Strap	1	

Comments for Page: Fuel tank

#### (L)OCAL REMARKS

A | Fuel filter (D), , see section "Motor" for placement., L = 625 mm, L = 24.6 in.

B | Tank connection (E), see section "Motor" for placement., L = 340 mm, L = 13.4 in.

C | The toggle joint (E) is marked with a yellow dot.

D | Induction coil (A), see section "Motor" for placement., L = 690 mm, L = 27.2 in.

E | Earth connection (B), see section "Motor" for placement., L = 395 mm, L = 15.6 in.

Spare parts list Cobra PROe This page intentionally left blank

Mechanical Tightening torque

# NO DRAWING AVAILABLE FOR THIS BOM

Item	Part No.	Name	Qty	L
Not Shown	-	Flywheel - 35 Nm	-	
Not Shown	-	Fan with aluminium hub - 15 Nm	-	
Not Shown	-	M6 screws for silencer and fan cover - 8 Nm	-	
Not Shown	-	M6 nuts + other M6 screws - 10 Nm	-	
Not Shown	-	M8 screws for engine/hammer cylinder - 23 Nm	-	
Not Shown	-	M8 screws for breaker housing - 25 Nm	-	
Not Shown	-	M5 screws for engine cylinder - 10 Nm	-	
Not Shown	-	M5 screw for crankcase valve - 8 Nm	-	
Not Shown	-	M5 nuts for filter housing - 4 Nm	-	
Not Shown	-	M4 screws for electronic unit - 2.9 Nm	-	
Not Shown	-	Special screws (9234 0001 54) for carrier - 2 Nm	-	
Not Shown	-	Oil plug for gear box - 2 Nm	-	Α
Not Shown	-	De-compression valve - 20 Nm	-	
Not Shown	-	Spark plug - 20 Nm	-	
Not Shown	-	Filter cover knob - >2 Nm	-	
Not Shown	-	M6 studs on crankcase halves - 4-5 Nm	-	В
Not Shown	-	M8 x 1 nuts for handle assembly - 10 Nm	-	

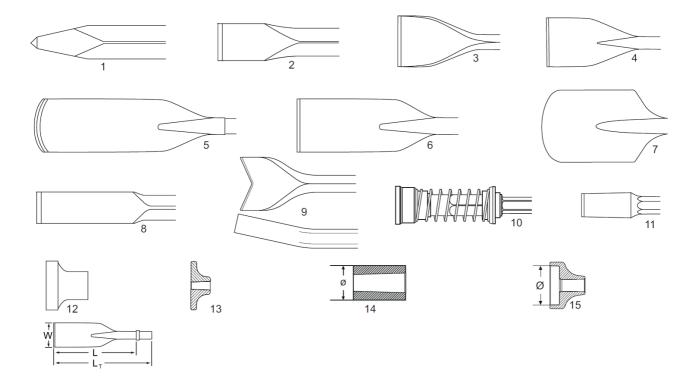
Comments for Page: Tightening torque

### (L)OCAL REMARKS

A | Only for aluminum version.

B | Use LOCTITE®2701™, LOCTITE is a registered trademark of Henkel Corporation. 2701 is a trademark of Henkel Corporation.

# Options/Accessories Working tools 32 x 160 mm



Item	Part No.	Name	Qty	L
1	3083320500	Moil point	1	Α
1	3083320600	Moil point	1	В
1	3083320700	Moil point	1	С
2	3083320800	Narrow chisel	1	D
2	3083320900	Narrow chisel	1	E
2	3083321000	Narrow chisel	1	F
3	3083321100	Wide chisel	1	G
4	3083321200	Asphalt cutter	1	Н
5	3083321300	Digging chisel	1	1
6	3083321400	Digging spade	1	J
7	3083321500	Clay spade	1	к
8	3083321600	Wedge chisel	1	L
9	3083321700	Tie tamper	1	М
9	3083321710	Tie tamper	1	N
10	9245282681	Spiking tool	1	0
11	3083321801	Shaft for tamping pad	1	Р
12	3083330100	Tamping pad, round	1	Q
13	3083330200	Tamping pad, square	1	R
13	3083319700	Tamping pad, square	1	s
14	9245282710	Driver blank	1	Т
15	3376112079	Driver pad	1	U
15	3376112077	Driver pad	1	V

Comments for Page: Working tools 32 x 160 mm

### (L)OCAL REMARKS

A | W= - L=380 mm, Lt=545 mm, Wt=3,5 kg

B | W= - L=450 mm, Lt=615 mm, Wt=4,0 kg

C | W= - L=1000 mm, Lt=1165 mm, Wt=7,6 kg

D | W= - L=380 mm, Lt=545 mm, Wt=3,5kg

E | W= - L=450 mm, Lt=615 mm, Wt=4,0 kg

F | W= - L=1000 mm, Lt=1165 mm, Wt=7,6 kg

G | W= 75 L=380 mm, Lt=545 mm, Wt=3,7 kg

H | W= 115 L=300 mm, Lt=465 mm, Wt=3,8 kg

I | W= 75 L=380 mm, Lt=545 mm, Wt=4,4 kg

J | W= 125 L=380 mm, Lt=545 mm, Wt=5,1 kg

K | W= 140 L=380 mm, Lt=545 mm, Wt=5,4 kg

L | W= 40 L=400 mm, Lt=565 mm, Wt=4,1 kg

M | W= 100 L=400 mm, Lt=565 mm, Wt=4,9 kg

N | W= 100 L=580 mm, Lt=745 mm, Wt=6,2 kg

O | W= - L= 195 mm, Lt= 360 mm, Wt=4,6 kg

P | W= - L= 235 mm, Lt= 400 mm, Wt=3,2 kg

Q | W=180 L= - mm, Lt= - mm, Wt=7,2 kg

R | W= 150 L= - mm, Lt= - mm, Wt=8,3 kg

S | W= 200 L= - mm, Lt= - mm, Wt= 8,5 kg

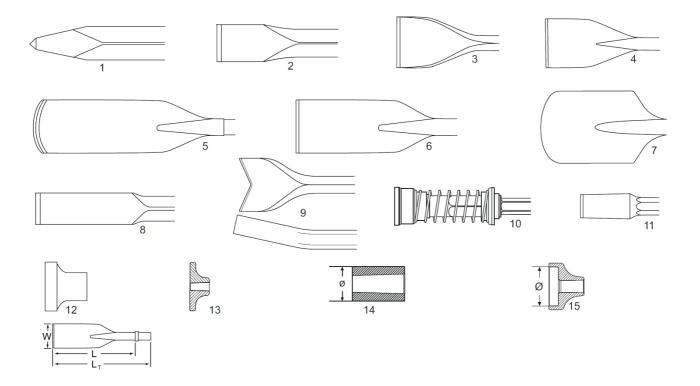
T | W= 80 L= - mm, Lt= - mm, Wt= 3.5 kg

U | W= 120 L= - mm, Lt= - mm, Wt= - kg

V | W= 150 L= - mm, Lt= - mm, Wt= - kg

Spare parts list Cobra PROe This page intentionally left blank

# Options/Accessories Working tools 28 x 160 mm



Item	Part No.	Name	Qty	L
1	3083327100	Moil point	1	А
1	3083327200	Moil point	1	В
1	3083327300	Moil point	1	С
2	3083327400	Narrow chisel	1	D
2	3083327500	Narrow chisel	1	E
2	3083327600	Narrow chisel	1	F
3	3083327700	Wide chisel	1	G
4	3083327800	Asphalt cutter	1	н
5	3083327900	Digging chisel	1	1
6	3083328000	Digging spade	1	J
7	3083328100	Clay spade	1	к
8	3083328200	Wedge chisel	1	L
9	3083331900	Tie tamper	1	М
11	3083328301	Shaft for tamping pad	1	N
12	3083330100	Tamping pad, round	1	0
13	3083330200	Tamping pad, square	1	Р
13	3083319700	Tamping pad, square	1	Q
14	9245282710	Driver blank	1	R
15	3376112079	Driver pad	1	s
15	3376112077	Driver pad	1	Т

Comments for Page: Working tools 28 x 160 mm

### (L)OCAL REMARKS

- A | W= L=380 mm, Lt=545 mm, Wt=2.8 kg
- B | W= L=450 mm, Lt=615 mm, Wt=3.3 kg
- C | W= L=1000 mm, Lt=1165 mm, Wt=6.3 kg
- D | W= L=380 mm, Lt=545 mm, Wt=2,8 kg
- E | W= L=450 mm, Lt=615 mm, Wt=3.3 kg
- F | W= L=1000 mm, Lt=1165 mm, Wt=6.3 kg
- G | W= 75 L=380 mm, Lt=545 mm, Wt=3,1 kg
- H | W= 115 L=300 mm, Lt=465 mm, Wt=3,6 kg
- I | W= 75 L=380 mm, Lt=545 mm, Wt=4,0 kg
- J | W= 125 L=380 mm, Lt=545 mm, Wt=4,7 kg
- K | W= 140 L=380 mm, Lt=545 mm, Wt=5,4 kg
- L | W= 40 L=400 mm, Lt=565 mm, Wt=3,9 kg
- M | W= 100 L=400 mm, Lt=565 mm, Wt=4,3 kg
- N | W= L=230 mm, Lt=395 mm, Wt=2,8 kg
- O | W= 180 L= mm, Lt= mm, Wt=7,2 kg

P | W= 150 L= - mm, Lt= - mm, Wt=8,3 kg

Q | W= 200 L= - mm, Lt= - mm, Wt=8,5 kg


R | W= 80 L= - mm, Lt= - mm, Wt=3,5 kg

S | W= 120 L= - mm, Lt= - mm, Wt= - kg

T | W= 150 L= - mm, Lt= - mm, Wt= - kg

Spare parts list Cobra PROe This page intentionally left blank

# **Options/Accessories** Working tools 25 x 108 mm



Item	Part No.	Name	Qty	L
1	3083325300	Moil point	1	Α
2	3083325400	Narrow chisel	1	В
3	3083325500	Wide chisel	1	С
4	3083325650	Asphalt cutter	1	D
5	3083325600	Digging chisel	1	E
6	3083325700	Digging spade	1	F
7	3083303300	Clay spade	1	G
8	3083325800	Frost wedge	1	Н
9	3083325850	Tie tamper	1	1
11	3083325900	Shaft for tamping pad	1	J
12	3083325210	Tamping pad, round	1	к
13	3083323900	Tamping pad, square	1	L
14	9245282230	Posthole pad	1	М
15	9245281790	Driver pad	1	N

Comments for Page: Working tools 25 x 108 mm

### (L)OCAL REMARKS

A | W= -, L=380 mm, Lt=500 mm

B | W= -, L=380 mm, Lt=50 mm

C | W= 75 mm ,L=380 mm, Lt=500 mm

D | W= 125 mm, L=380 mm, Lt=500 mm

E | W= 125 mm, L=430 mm, Lt=550 mm

F | W= 75 mm, L=380 mm, Lt=500

G | W= 120 mm, L=380 mm, Lt=500 mm

H | W= 35 mm, L=380 mm, Lt=500 mm

I | W= 100 mm, L=380 mm, Lt=500 mm

J | W= -, L=280 mm, Lt=400 mm

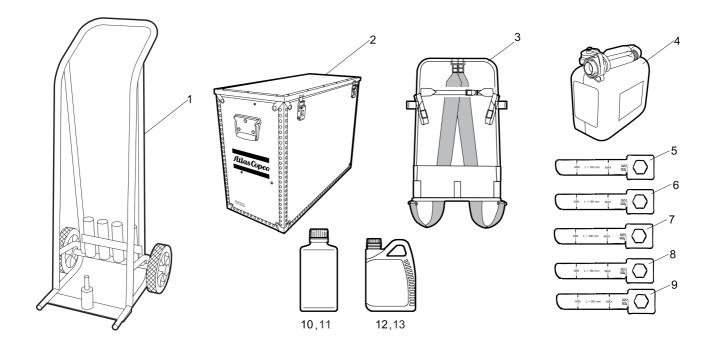
K | W=100 mm, L=-, Lt=-

L | W= 40 mm, L=-, Lt=-

M | W= 175 mm, L=-, Lt=-

N | W=175 mm, L=- , Lt=-

### Options/Accessories Accessories



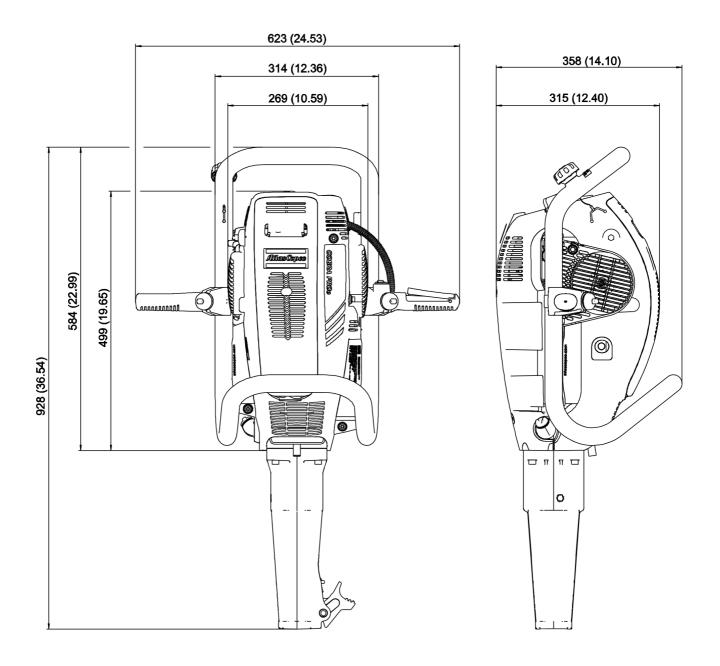
Item	Part No.	Name	Qty	L
1	9234000654	Trolley	1	
2	9234000991	Machine box	1	
3	9238281410	Carrying harness	1	
4	9234000897	Petrol can 5.0 litres, 1.1 gal Not approved in US according to EPA regaulations.	1	
5	9238274300	Template, 28 x 152 mm, 11/8 x 6 in.	1	
6	9238274310	Template gauge, 28 x 160 mm, 11/8 x 61/4 in.	1	
7	9238273870	Template, 32 x 152 mm, 11/4 x 6 in.	1	
8	9238273880	Template gauge, 32 x 160 mm, 11/4 x 61/4 in.	1	
9	9234020846	Template gauge, 25 x 108 mm	1	
10	9238274350	2-stroke oil 1l (fully synthetic and biodegradeble)	1	
11	9234001406	2-stroke oil 1l (fully synthetic and biodegradeble)	12	
12	9234001203	Cobra Compactor Impact-Oil, 1x1 I (0.22 gal) (0.26 US gal)	1	Α
13	9234001405	Cobra Compactor Impact-Oil, 20x1 I (0.22 gal) (0.26 US gal)	20	Α

Comments for Page: Accessories

### (L)OCAL REMARKS

A  $\mid$  5.0 litres 1.1 gal Not approved in the U.S according to EPA regulations.

### **Options/Accessories** Dimensions



Any unauthorized use or copying of the contents or any part thereof is prohibited. This applies in particular to trademarks, model denominations, part numbers, and drawings.

