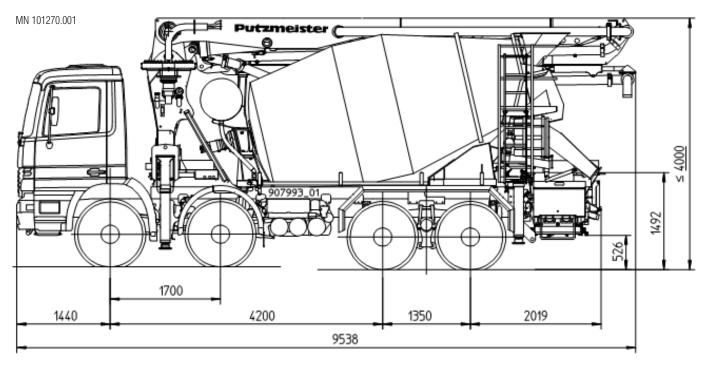


PUMI® 24-3.67 CS

Truck-mounted concrete pump with mixer

CS transfer tube system



Note: Standard version. Dimensions and weights depend on boom, mixer and chassis.

Dimensions in mm, MB-Actros as example, total height depends on the chassis.

Technical data

Boom TMM 24-3					
Number of arms			3		
Reach height		m	23.8		
Horizontal	gross	m	20.0		
reach	net	m	17.6		
Reach depth max.		m	12.4		
Unfolding height		m	6.9		
End hose length		m	3		
Folding system			Z fold (Z)		
Delivery line			DN 125 - 5.5		

Pump TMP 60 CS		
Output	m³/h	56
Delivery pressure	bar	57
Delivery cylinder	Ø mm	230
Stroke	mm	700

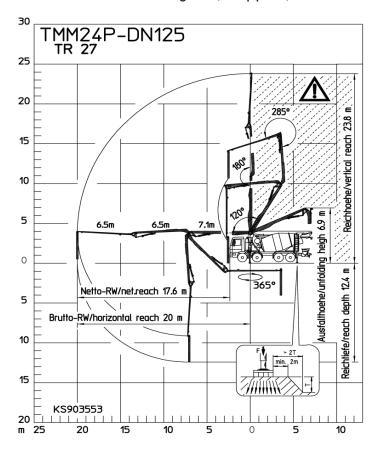
Maximum outputs of 56 m³/h and maximum concrete pressures of 57 bar may be achieved, depending on the equipment of the machine.

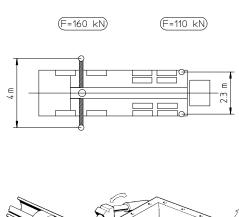
It is not possible to achieve maximum outputs and maximum concrete pressures simultaneously.

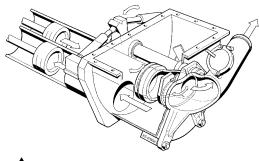
All data maximum theoretical.

Truck mixer 7 cbm		
Nominal capacity	m³	7
Total capacity	m³	11.5
Filling ratio	%	63
Power consumption	kW	52
Drum speed	U/min	1 - 14
Pressure tank for water	I	650

Reach information diagram, Support, Transfer tube







 \triangle

Range in which you must not work with the end hose.

Delivery scope

Support

Support I	legs rear T 0
Support I	egs T 4
Support p	plates 4x in 2 magazines
Illuminati	ion
Marker la	amps lateral and rear side, EU
Working	light for hopper illumination, mounted
Extras	
Operating part lists	g manuals 2 x (1 x paper, 1 x CD-ROM) spare
pump ME	3 1227 chrome yellow 3 1227 chrome yellow mbly RAL 3020 signalred
Tool set i	ncl. standard equipment
Chassis I	horn operated in control box
Commpre	essed air connection
Towing e	ye
Remote c	ontrol
Radio ren	note control fully prop.
Mixer-co	mfort-functions through display radio remote
Remote c	control CPC with 25 m cable

Control platform with display, rear side

EOC (Ergonic output control)
EPS (Erconic pump system)
Information concrete stiffness on display
Mixer control via chassis cabin with display
Delivery line
Delivery line (1-layer) PM 40 (DN 125 5.5"), arm assembly
End hose 3.0 m DN 125 5.5"
Mixing drum
Truck mixer 7 cbm
Water tank 650 I, pressure tank
Water tap under water tank
Chute extension steel 1 x
Ladder, telescopic
EMC (Ergonic mixer control)
Mixer discharge automatically
Chute adjustment hydr. mechan.
Second drip ring on mixer drum
Watertank filling from both sides
Wear plate on discharge hopper
Wear plate on inlet hopper

Electric control box with display and ergonic diag.

Cleaning
High pressure water pump 100bar with running dry connection
Cleaning hose with nozzle
Bracket for hammer and cleaning brush
Cardan shaft maintenance free
Safety
Agitator safety switch off
Lateral underrun protection
Underrun protection, rear side
Mudgard cpl. aluminium (bulb plate), rear axle
Stowage compartment
Hose bracket for 6x DN 65, 5 m for 4 axle
Tool box plastic
Hopper
Concrete hopper with agitator
Rubber collar on concrete hopper
Central lubrication hopper, electrically
Level indicator

See quotation for exact serial delivery scope. Comprehensive range of options available on request.

Putzmeister Concrete Pumps GmbH | P.O. Box 2152 | 72629 Aichtal | Tel. +49 7127 599-0 | Fax +49 7127 599-520 | pmw@pmw.de Right to make amendments reserved | © by Putzmeister | All rights reserved | Printed in Germany | 1301